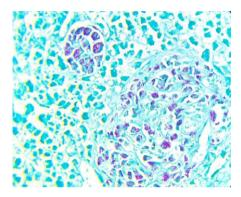


Acid Fast Bacteria Control Slides

Tissue:

- (+) Human tissue with acid fast bacterial infection
- (-) Human normal tissue

ORDERING IS EASY! Online: www.PathSUPPLY.com Email:Orders@PathSUPPLY.com Phone: 800-631-3556



Ziehl-Neelsen Stain

Note: Tissue type may vary due to availability.

Fixative: 10% Neutral buffered formalin
Embedding: Paraffin
Thickness: 4 μm
Mounting: Mounted on positively charged slides made of pure white glass; air dried
STORAGE: 2-8°C.

INTENDED USE: Deparaffinize and rehydrate before use.



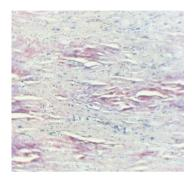
Amyloid Control Slides

Tissue:

- (+) Human tissue with amyloid deposit
- (-) Human normal tissue

Note: Tissue type may vary due to availability.

ORDERING IS EASY! Online: www.PathSUPPLY.com Email:Orders@PathSUPPLY.com Phone: 800-631-3556



Congo Red Stain (human heart tissue)

Fixative: 10% Neutral buffered formalin
Embedding: Paraffin
Thickness: 8-10 μm
Mounting: Mounted on positively charged slides made of pure white glass; air dried
STORAGE: 2-8°C.

INTENDED USE: Deparaffinize and rehydrate before use.

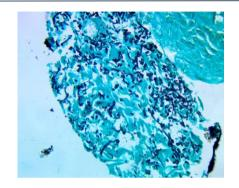


Candida Control Slides

Tissue:

(+) Human tissue with candida spp. infection

(-) Human tissue Note: Tissue type may vary due to availability. ORDERING IS EASY! Online: www.PathSUPPLY.com Email:Orders@PathSUPPLY.com Phone: 800-631-3556



Grocott's Methenamine Silver Stain

green

Candida spp.

background

Sharply outlined in black

(Reference slides are included)

Fixative: 10% Neutral buffered formalin
Embedding: Paraffin
Thickness: 4 μm
Mounting: Mounted on positively charged slides made of pure white glass; air dried
STORAGE: 2-8°C.

INTENDED USE: Deparaffinize and rehydrate before use.

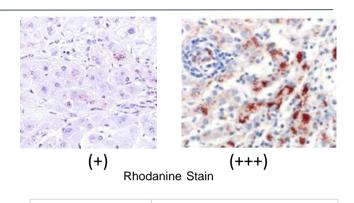


Copper Control Slides

ORDERING IS EASY! Online: www.PathSUPPLY.com Email:Orders@PathSUPPLY.com Phone: 800-631-3556



- (+) Human liver tissue with copper deposit
- (-) Human normal liver tissue



Copper	Red-brown cytoplasmic granules

Fixative: 10% Neutral buffered formalin
Embedding: Paraffin
Thickness: 4 μm
Mounting: Mounted on positively charged slides made of pure white glass; air dried
STORAGE: 2-8°C.

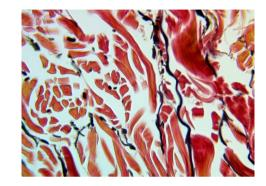
INTENDED USE: Deparaffinize and rehydrate before use.



Elastic Staining Control Slides

Tissue:

(+) Human skin tissue



Elastin	Black staining
	(Reference slides are included)

Fixative: 10% Neutral buffered formalin
Embedding: Paraffin
Thickness: 4 μm
Mounting: Mounted on positively charged slides made of pure white glass; air dried
STORAGE: 2-8°C.

INTENDED USE: Deparaffinize and rehydrate before use.

Positive tissue controls should only be utilized for monitoring the correct performance of processed tissues and test reagents, rather than as an aid in the interpretation of samples. If the positive tissue controls fail to demonstrate positive staining, results with the test specimens should be considered invalid.

ORDERING IS EASY!

Online: www.PathSUPPLY.com Email:Orders@PathSUPPLY.com Phone: 800-631-3556




ORDERING IS EASY!

Online: www.PathSUPPLY.com Email:Orders@PathSUPPLY.com Phone: 800-631-3556

Gram Staining Control Slides

Tissue:

- (+) Human tissue with gram positive bacteria
- (-) Human liver tissue



Fixative: 10% Neutral buffered formalin
Embedding: Paraffin
Thickness: 4 μm
Mounting: Mounted on positively charged slides made of pure white glass; air dried
STORAGE: 2-8°C.

INTENDED USE: Deparaffinize and rehydrate before use.



H.pylori Control Slides

Tissue:

(+) Human gastric tissue with H.pylori



Field's StainWarthin - Starry stainIHC(two reference slides of Field's stain and/or Wathin-Starry stain are included)

Fixative: 10% Neutral buffered formalin
Embedding: Paraffin
Thickness: 4 μm
Mounting: Mounted on positively charged slides made of pure white glass; air dried
STORAGE: 2-8°C.

INTENDED USE: Deparaffinize and rehydrate before use.

Positive tissue controls should only be utilized for monitoring the correct performance of processed tissues and test reagents, rather than as an aid in the interpretation of samples. If the positive tissue controls fail to demonstrate positive staining, results with the test specimens should be considered invalid.

ORDERING IS EASY!

Online: www.PathSUPPLY.com Email:Orders@PathSUPPLY.com Phone: 800-631-3556



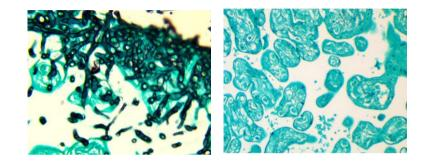
ORDERING IS EASY!

Online: www.PathSUPPLY.com Email:Orders@PathSUPPLY.com Phone: 800-631-3556

Histopath Fungus Control Slides

Tissue:

- (+) Human placenta tissue with Aspergillus
- (-) Human placenta tissue without histopath fungus



Fungus (Aspergillus): black Background: green

Fixative: 10% Neutral buffered formalin
Embedding: Paraffin
Thickness: 4 μm
Mounting: Mounted on positively charged slides made of pure white glass; air dried
STORAGE: 2-8°C.

INTENDED USE: Deparaffinize and rehydrate before use.



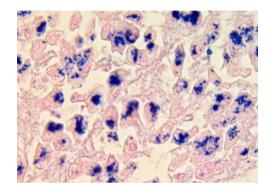
Iron Staining Control Slides

Tissue:

- (+) Human liver tissue with iron
- (-) Human liver tissue

ORDERING IS EASY!

Online: www.PathSUPPLY.com Email:Orders@PathSUPPLY.com Phone: 800-631-3556



Iron + blue staining (Reference slides are included)

Fixative: 10% Neutral buffered formalin
Embedding: Paraffin
Thickness: 4 μm
Mounting: Mounted on positively charged slides made of pure white glass; air dried
STORAGE: 2-8°C.

INTENDED USE: Deparaffinize and rehydrate before use.



Spirochete Control Slides

Tissue:

- (+) Human tissue with spirochete infection
- Human tissue (-)

Note: Tissue type may vary due to availability.


Fixative: 10% Neutral buffered formalin **Embedding:** Paraffin Thickness: 4 µm Mounting: Mounted on positively charged slides made of pure white glass; air dried STORAGE: 2-8°C.

INTENDED USE: Deparaffinize and rehydrate before use.

Positive tissue controls should only be utilized for monitoring the correct performance of processed tissues and test reagents, rather than as an aid in the interpretation of samples. If the positive tissue controls fail to demonstrate positive staining, results with the test specimens should be considered invalid.



ORDERING IS EASY!



Steiner & Steiner Stain

spirochetes	Black
background	Yellow brown



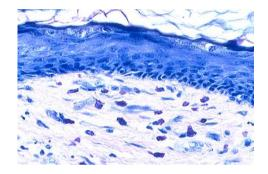
Mast Cell Control Slides

Tissue:

Human skin tissue

ORDERING IS EASY! Online: www.PathSUPPLY.com Email:Orders@PathSUPPLY.com

Phone: 800-631-3556



Toluidine Blue

Mast cells	Dark purple/black
background	blue

Fixative: 10% Neutral buffered formalin
Embedding: Paraffin
Thickness: 4 μm
Mounting: Mounted on positively charged slides made of pure white glass; air dried
STORAGE: 2-8°C.

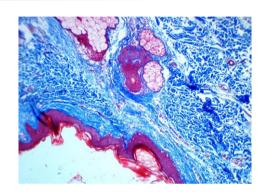
INTENDED USE: Deparaffinize and rehydrate before use.



Trichrome Staining Control Slides

Tissue:

Human skin tissue



ORDERING IS EASY! Online: www.PathSUPPLY.com Email:Orders@PathSUPPLY.com Phone: 800-631-3556

Collagen: Blue Muscle Fibers: Red Nuclei: Black/Blue

Fixative: 10% Neutral buffered formalin
Embedding: Paraffin
Thickness: 4 μm
Mounting: Mounted on positively charged slides made of pure white glass; air dried
STORAGE: 2-8°C.

INTENDED USE: Deparaffinize and rehydrate before use.



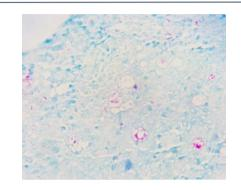
Mycobacterium leprae Control Slides

Tissue:

- (+) Human tissue with M. leprae infection
- (-) Human tissue

Note: Tissue type may vary due to availability.

ORDERING IS EASY! Online: www.PathSUPPLY.com Email:Orders@PathSUPPLY.com Phone: 800-631-3556



Fite Stain

M. leprae	purple red staining
background	Light blue

Fixative: 10% Neutral buffered formalin
Embedding: Paraffin
Thickness: 4 μm
Mounting: Mounted on positively charged slides made of pure white glass; air dried
STORAGE: 2-8°C.

INTENDED USE: Deparaffinize and rehydrate before use.



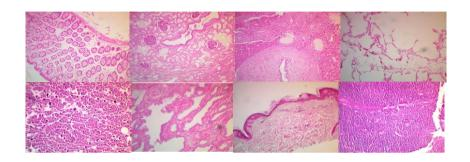
ORDERING IS EASY! Online: www.PathSUPPLY.com

Email:Orders@PathSUPPLY.com Phone: 800-631-3556

Microarray Control Slides (2mm cores)

Tissue:

human colon, kidney, liver, lung, pancreas, prostate, skin, tonsil



H&E staining

Fixative: 10% Neutral buffered formalin
Embedding: Paraffin
Thickness: 4 μm
Mounting: Mounted on positively charged slides made of pure white glass; air dried
STORAGE: 2-8°C.

INTENDED USE: Deparaffinize and rehydrate before use.